



### Corporate Performance & Change Management

Register of Electors

212,709

People on the electoral register

How people engage with the Council

123,443

Social Media engagement

160,742

Social media followers

149,089

Website page views

Staff

Staff Learning and development courses

13

Procurement and IT Expenditure

Procurement number of contracts over €25,000 awarded

€ Total IT expenditure

410,795

Citizens Actively Engaged in Consultations

Number of Citizens who actively engaged in Council consultations (incl. consultation portal, citizen surveys and PB votes)

419

Queries received

Number of Freedom of Information/Data Access Requests responded to

21

650

Councillor reps closed within deadline

1,474

Customer queries closed within deadline

11,152

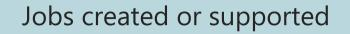
Telephone calls answered

| Mar | Apr | May | Jun | Jul | Aug | Sep | Oct | Nov | Dec | Jan | Feb | Mar | Apr |
|-----|-----|-----|-----|-----|-----|-----|-----|-----|-----|-----|-----|-----|-----|
|     |     |     |     |     |     |     |     |     |     |     |     |     |     |

www.sdcc.ie | view dataset



# Economic, Enterprise & Tourism Development



5,328

Jobs sustained in Grangecastle

0

LEO - jobs supported

88

LEO mentoring participants

### Tourism & Culture

0

Number of festival and tourism events supported

796

Visitors to Round Tower center

35,551

Visitors to art centres



82,599

Library visitors in person

65,983

Active library members

67,714

€ value of arts grants paid

Libraries & Arts

89,726

Items issued to library borrowers

118,109

€ Spend on new library stock

15

Number of art grants paid

Business Support Initiatives & Expenditure

€ 0

Business support initiative expenditure

47

**LEO Training Attendees** 

| Mar | Apr | May | Jun | Jul | Aug | Sep | Oct | Nov | Dec | Jan | Feb | Mar | Apr |
|-----|-----|-----|-----|-----|-----|-----|-----|-----|-----|-----|-----|-----|-----|
|     |     |     |     |     |     |     |     |     |     |     |     |     |     |



# Environment & Climate Change

### **Green Spaces**

Provision of walking and cycling routes in parks/open spaces (Linear Metres)

166,806

420

87

Trees pruned

Trees planted

464

Grass cut - hectares

#### **Environmental Pollution**

Pollution Cases that were the subject of a complaint

384

241

Pollution cases closed

#### New Recreational facilities

New recreational facilities (e.g. playspaces, teenspaces, pitches etc.)

1



Climate Action Initiatives

129

Climate Action Initiatives

Plastic bottles saved through use of drinking water from fountains

8,006

210

Biodiverse Meadowland maintained

Climate and environmental public awareness sessions

188

47

% Local authority energy savings

| Mar | Apr | May | Jun | Jul | Aug | Sep | Oct | Nov | Dec | Jan | Feb | Mar | Apr |
|-----|-----|-----|-----|-----|-----|-----|-----|-----|-----|-----|-----|-----|-----|
|     |     |     |     |     |     |     |     |     |     |     |     |     |     |



6,806

Number of creditor payments made

47,032,975

€ Value of creditor payments made

3,089,432

€ Value of social housing rent collection

86

% of social housing rent collection

169

€ Spend per capita - infrastructure



470,875

€ Value of loans collection

€ Value of rates collection

33,201,687

% of rates collection

21

124

% of loans collection

8,753,400

€ Value of payroll

107

€ spend per capita - services

| Mar | Apr | May | Jun | Jul | Aug | Sep | Oct | Nov | Dec | Jan | Feb | Mar | Apr |
|-----|-----|-----|-----|-----|-----|-----|-----|-----|-----|-----|-----|-----|-----|
|     |     |     |     |     |     |     |     |     |     |     |     |     |     |



# Housing, Social and Community Development

Community support

15,203

Participants in council led sports and community initiatives

28

Number of community grants paid

67,231

Visitors to council leisure centres

**Housing Provision** 

7,482

Total housing needs assessed

126

Allocations - new tenancies

10,323

Number of dwellings in LA ownership

5,267

HAP/RAS tenancies

330

Social and affordable homes under construction

514

Number of homeless households

38

Homeless exits / preventions



20.71

Relet times - weeks

88

Number of LA Houses vacant

Housing Maintenance

Housing Relets

1,541

Maintenance Requests Received

217,069

€ Expenditure on planned Maintenance

1,087

Maintenance Requests Completed

0

Number of homes completed under the Energy Efficiency Retrofit Programme

Private Rented Dwellings

454

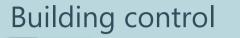
Number of Inspections

| Mar | Apr | May | Jun | Jul | Aug | Sep | Oct | Nov | Dec | Jan | Feb | Mar | Apr |
|-----|-----|-----|-----|-----|-----|-----|-----|-----|-----|-----|-----|-----|-----|
|     |     |     |     |     |     |     |     |     |     |     |     |     |     |

www.sdcc.ie | view dataset



### Land Use, Planning & Transportation



17

Building control inspections (number of units inspected)

Planning

18

Planning enforcement cases closed

12

Pre planning meetings held within 8 weeks

71

% planning applications granted

56


Private homes approved

0

Private homes commenced

120

Planning applications received



Village and district enhancement

360,775

€ Village and district enhancement expenditure

Public Lighting

145

LED light upgrades

659

Public lights repaired

108

Traffic lights repaired

Footpaths and Cycle Lanes

3,434

New and upgraded footpaths m2

0

New and upgraded cycle lanes - linear mts

| Mar | Apr | May | Jun | Jul | Aug | Sep | Oct | Nov | Dec | Jan | Feb | Mar | Apr |
|-----|-----|-----|-----|-----|-----|-----|-----|-----|-----|-----|-----|-----|-----|
|     |     |     |     |     |     |     |     |     |     |     |     |     |     |