



Corporate Performance & Change Management

Register of Electors

213,260

People on the electoral register

How people engage with the Council

84,870

Social Media engagement

159,281

Social media followers

139,637

Website page views

Staff

Staff Learning and development courses

14

Procurement and IT Expenditure

Procurement number of contracts over €25,000 awarded

14

1,084,186

€ Total IT expenditure

Citizens Actively Engaged in Consultations

Number of Citizens who actively engaged in Council consultations (incl. consultation portal, citizen surveys and PB votes)

2

Number of Freedom of Information/Data Access Requests responded to

25

Queries received

529

Councillor reps closed within deadline

1,707

Customer queries closed within deadline

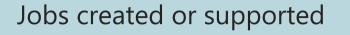
14,935

Telephone calls answered

Dec	Jan	Feb	Mar	Apr	May	Jun	Jul	Aug	Sep	Oct	Nov	Dec	Jan



Economic, Enterprise & Tourism Development



5,328

Jobs sustained in Grangecastle

0

LEO - jobs supported

74

LEO mentoring participants

Tourism & Culture

0

Number of festival and tourism events supported

1,390

Visitors to Round Tower center

28,722

Visitors to art centres



79,463

Library visitors in person

63,443

Active library members

37,500

€ value of arts grants paid

Libraries & Arts

90,758

Items issued to library borrowers

20,621

€ Spend on new library stock

3

Number of art grants paid

Business Support Initiatives & Expenditure

€ 0

Business support initiative expenditure

6

Trading online applications approved

Dec	Jan	Feb	Mar	Apr	May	Jun	Jul	Aug	Sep	Oct	Nov	Dec	Jan



Environment & Climate Change

Climate Action Initiatives

Green Spaces

Provision of walking and cycling routes in parks/open spaces (Linear Metres)

165,914

1,196

308

Trees pruned

Trees planted

0

Grass cut - hectares

Environmental Pollution

Pollution Cases that were the subject of a complaint

221


134

Pollution cases closed

New Recreational facilities

New recreational facilities (e.g. playspaces, teenspaces, pitches etc.)

3



129
Climate Action Initiatives

Plastic bottles saved through use of drinking water from fountains

5,490

195

Biodiverse Meadowland maintained

Climate and environmental public awareness sessions

25

47

% Local authority energy savings

Dec	Jan	Feb	Mar	Apr	May	Jun	Jul	Aug	Sep	Oct	Nov	Dec	Jan



7,887

Number of creditor payments made

€ Value of creditor payments made

3,244,528


€ Value of social housing rent collection

103

% of social housing rent collection

103

€ Spend per capita - infrastructure



377,792

€ Value of loans collection

518,557

€ Value of rates collection

11,046,198

€ Value of payroll

100

% of loans collection

0

% of rates collection

91

€ spend per capita - services

Dec	Jan	Feb	Mar	Apr	May	Jun	Jul	Aug	Sep	Oct	Nov	Dec	Jan



Housing, Social and Community Development



9,997

Participants in council led sports and community initiatives

6

Number of community grants paid

66,182

Visitors to council leisure centres

Housing Provision

7,624

Total housing needs assessed

85

Allocations - new tenancies

10,302

Number of dwellings in LA ownership

5,266

HAP/RAS tenancies

380

Social and affordable homes under construction

499

Number of homeless households

39

Homeless exits / preventions



21.75

Relet times - weeks

97

Number of LA Houses vacant

Housing Maintenance

Housing Relets

2,162

Maintenance Requests Received

Maintenance Requests Completed

423,520

€ Expenditure on planned Maintenance

0

1,262

Number of homes completed under the Energy Efficiency Retrofit Programme

Private Rented Dwellings

418

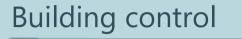
Number of Inspections

Dec	Jan	Feb	Mar	Apr	May	Jun	Jul	Aug	Sep	Oct	Nov	Dec	Jan

www.sdcc.ie | view dataset



Land Use, Planning & Transportation



32

Building control inspections (number of units inspected)

Planning

29

Planning enforcement cases closed

5

Pre planning meetings held within 8 weeks

70

% planning applications granted

1

Private homes approved

Private homes commenced

59

Planning applications received



Village and district enhancement

75,412

€ Village and district enhancement expenditure

Public Lighting

214

LED light upgrades

412

Public lights repaired

100

Traffic lights repaired

Footpaths and Cycle Lanes

2,393

New and upgraded footpaths m2

0

New and upgraded cycle lanes - linear mts

Dec	Jan	Feb	Mar	Apr	May	Jun	Jul	Aug	Sep	Oct	Nov	Dec	Jan