



Corporate Performance & Change Management

Register of Electors

206,402

People on the electoral register

How people engage with the Council

198,040

Social Media engagement

158,583

Social media followers

151,005

Website page views

Staff

Staff Learning and development courses

25

Procurement and IT Expenditure

Procurement number of contracts over €25,000 awarded

14

486,901

€ Total IT expenditure

Citizens Actively Engaged in Consultations

Number of Citizens who actively engaged in Council consultations (incl. consultation portal, citizen surveys and PB votes)

9

Queries received

Number of Freedom of Information/Data Access Requests responded to

33

589

Councillor reps closed within deadline

2,183

Customer queries closed within deadline

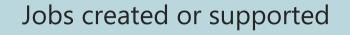
13,470

Telephone calls answered

Sep	Oct	Nov	Dec	Jan	Feb	Mar	Apr	May	Jun	Jul	Aug	Sep	Oct



Economic, Enterprise & Tourism Development



5,328

Jobs sustained in Grangecastle

9

LEO - jobs supported

77

LEO mentoring participants

Tourism & Culture

3

Number of festival and tourism events supported

9,128

Visitors to Round Tower center

32,993

Visitors to art centres



89,272

Library visitors in person

60,188

Active library members

53,000

€ value of arts grants paid

Libraries & Arts

80,905

Items issued to library borrowers

50,935

€ Spend on new library stock

7

Number of art grants paid

Business Support Initiatives & Expenditure

€ 0

Business support initiative expenditure

Trading online applications approved

Sep	Oct	Nov	Dec	Jan	Feb	Mar	Apr	May	Jun	Jul	Aug	Sep	Oct



Environment & Climate Change

Green Spaces

Provision of walking and cycling routes in parks/open spaces (Linear Metres)

161,715

1,831

0

Trees pruned

Trees planted

870

Grass cut - hectares

Environmental Pollution

Pollution Cases that were the subject of a complaint

317

128

Pollution cases closed

New Recreational facilities

New recreational facilities (e.g. playspaces, teenspaces, pitches etc.)

0



Climate Action Initiatives

129

Climate Action Initiatives

Plastic bottles saved through use of drinking water from fountains

7,484

195

Biodiverse Meadowland maintained

Climate and environmental public awareness sessions

5

46

% Local authority energy savings

Sep	Oct	Nov	Dec	Jan	Feb	Mar	Apr	May	Jun	Jul	Aug	Sep	Oct



6,796

Number of creditor payments made

2,896,150 106

€ Value of social housing rent collection

% of social housing rent collection

49,199,221

€ Value of creditor

payments made

155

€ Spend per capita - infrastructure



385,693

€ Value of loans collection

7,556,293

€ Value of rates collection

7,201,087

€ Value of payroll

102

% of loans collection

5

% of rates collection

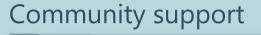
98

€ spend per capita - services

Sep	Oct	Nov	Dec	Jan	Feb	Mar	Apr	May	Jun	Jul	Aug	Sep	Oct



Housing, Social and Community Development



11,159

Participants in council led sports and community initiatives

19

Number of community grants paid

69,641

Visitors to council leisure centres

Housing Provision

7,971

Total housing needs assessed

107

Allocations - new tenancies

10,109

Number of dwellings in LA ownership

5,269

HAP/RAS tenancies

476

Social and affordable homes under construction

556

Number of homeless households

50

Homeless exits / preventions



19.29

Relet times - weeks

99

Number of LA Houses vacant

Housing Maintenance

Housing Relets

1,537

Maintenance Requests Received

Maintenance Requests Completed

981,964

€ Expenditure on planned Maintenance

0

1,208

Number of homes completed under the Energy Efficiency Retrofit Programme

Private Rented Dwellings

595

Number of Inspections

Sep	Oct	Nov	Dec	Jan	Feb	Mar	Apr	May	Jun	Jul	Aug	Sep	Oct

www.sdcc.ie | view dataset



Land Use, Planning & Transportation

Building control

38

Building control inspections (number of units inspected)

Planning

19

Planning enforcement cases closed

11

Pre planning meetings held within 8 weeks

59

% planning applications granted

21

Z I


Private homes approved

5

Private homes commenced

75

Planning applications received



Village and district enhancement

281,734

€ Village and district enhancement expenditure

Public Lighting

100

LED light upgrades

616

Public lights repaired

128

Traffic lights repaired

Footpaths and Cycle Lanes

5,393

New and upgraded footpaths m2

80

New and upgraded cycle lanes - linear mts

Sep	Oct	Nov	Dec	Jan	Feb	Mar	Apr	May	Jun	Jul	Aug	Sep	Oct