



Corporate Performance & Change Management

Register of Electors

205,701

People on the electoral register

How people engage with the Council

72,088

Social Media engagement

157,436

Social media followers

142,165

Website page views

Staff

Staff Learning and development courses

9

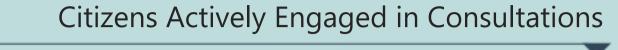
Procurement and IT Expenditure

Procurement number of contracts over €25,000 awarded

8

510,746

€ Total IT expenditure



Number of Citizens who actively engaged in Council consultations (incl. consultation portal, citizen surveys and PB votes)

29

Number of Freedom of Information/Data Access Requests responded to

26

Queries received

297

Councillor reps closed within deadline

1,298

Customer queries closed within deadline

11,298

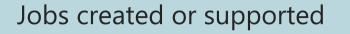
Telephone calls answered

Jul	Aug	Sep	Oct	Nov	Dec	Jan	Feb	Mar	Apr	May	Jun	Jul	Aug

www.sdcc.ie | view dataset



Economic, Enterprise & Tourism Development



5,328

Jobs sustained in Grangecastle

18

LEO - jobs supported

49

LEO mentoring participants

Tourism & Culture

0

Number of festival and tourism events supported

6,630

Visitors to Round Tower center

24,675

Visitors to art centres



72,798

Library visitors in person

60,959

Active library members

24,865

€ value of arts grants paid

Libraries & Arts

78,235

Items issued to library borrowers

49,538

€ Spend on new library stock

4

Number of art grants paid

Business Support Initiatives & Expenditure

€ 0

Business support initiative expenditure

28

Trading online applications approved

Jul	Aug	Sep	Oct	Nov	Dec	Jan	Feb	Mar	Apr	May	Jun	Jul	Aug



Environment & Climate Change

Green Spaces

Provision of walking and cycling routes in parks/open spaces (Linear Metres)

161,715

1,228

U

Trees pruned

Trees planted

890

Grass cut - hectares

Environmental Pollution

Pollution Cases that were the subject of a complaint

221


105

Pollution cases closed

New Recreational facilities

New recreational facilities (e.g. playspaces, teenspaces, pitches etc.)

0



Climate Action Initiatives

129

Climate Action Initiatives

Plastic bottles saved through use of drinking water from fountains

20,870

195

Biodiverse Meadowland maintained

Climate and environmental public awareness sessions

26

46

% Local authority energy savings

Jul	Aug	Sep	Oct	Nov	Dec	Jan	Feb	Mar	Apr	May	Jun	Jul	Aug



7,518

Number of creditor payments made

56,861,329

€ Value of creditor payments made

3,097,894

€ Value of social housing rent collection

115

% of social housing rent collection

127

€ Spend per capita - infrastructure



455,018

€ Value of loans collection

% of loans collection

5

121

6,735,755

€ Value of rates collection

% of rates collection

9,249,069

€ Value of payroll

106

€ spend per capita - services

Jul	Aug	Sep	Oct	Nov	Dec	Jan	Feb	Mar	Apr	May	Jun	Jul	Aug



Housing, Social and Community Development



6,989

Participants in council led sports and community initiatives

86

Number of community grants paid

45,169

Visitors to council leisure centres

Housing Provision

8,474

Total housing needs assessed

70

Allocations - new tenancies

10,084

5,243

Number of dwellings in LA ownership

HAP/RAS tenancies

466

Social and affordable homes under construction

597

Number of homeless households

64

Homeless exits / preventions



19.77

Relet times - weeks

95

Number of LA Houses vacant

Housing Maintenance

Housing Relets

1,319

Maintenance Requests Received

465,614

€ Expenditure on planned Maintenance

828

Maintenance Requests Completed

0

Number of homes completed under the Energy Efficiency Retrofit Programme

Private Rented Dwellings

421

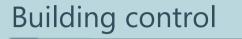
Number of Inspections

Jul	Aug	Sep	Oct	Nov	Dec	Jan	Feb	Mar	Apr	May	Jun	Jul	Aug

www.sdcc.ie | view dataset



Land Use, Planning & Transportation



13

Building control inspections (number of units inspected)

Planning

12

Planning enforcement cases closed

5

Pre planning meetings held within 8 weeks

74

% planning applications granted

15

Private homes approved

103Private homes commenced

63

Planning applications received



Village and district enhancement

5,843

€ Village and district enhancement expenditure

Public Lighting

157

LED light upgrades

196

Public lights repaired

70

Traffic lights repaired

Footpaths and Cycle Lanes

8,657

New and upgraded footpaths m2

150

New and upgraded cycle lanes - linear mts

Jul	Aug	Sep	Oct	Nov	Dec	Jan	Feb	Mar	Apr	May	Jun	Jul	Aug