



Corporate Performance & Change Management

Register of Electors

205,752

People on the electoral register

How people engage with the Council

98,592

Social Media engagement

155,035

Social media followers

142,836

Website page views

Staff

Staff Learning and development courses

36

Procurement and IT Expenditure

Procurement number of contracts over €25,000 awarded

10

1,162,831

€ Total IT expenditure

Citizens Actively Engaged in Consultations

Number of Citizens who actively engaged in Council consultations (incl. consultation portal, citizen surveys and PB votes)

1,177

Number of Freedom of Information/Data Access Requests responded to

27

Queries received

439

Councillor reps closed within deadline

1,640

Customer queries closed within deadline

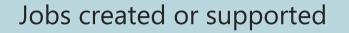
12,318

Telephone calls answered

May	Jun	Jul	Aug	Sep	Oct	Nov	Dec	Jan	Feb	Mar	Apr	May	Jun



Economic, Enterprise & Tourism Development



5,328

Jobs sustained in Grangecastle

2

LEO - jobs supported

41

LEO mentoring participants

Tourism & Culture

4

Number of festival and tourism events supported

5,077

Visitors to Round Tower center

37,541

Visitors to art centres



96,112

Library visitors in person

65,498

Active library members

106,650

€ value of arts grants paid

Libraries & Arts

78,039

Items issued to library borrowers

61,936

€ Spend on new library stock

18

Number of art grants paid

Business Support Initiatives & Expenditure

€ 17,347

Business support initiative expenditure

12

Trading online applications approved

May	Jun	Jul	Aug	Sep	Oct	Nov	Dec	Jan	Feb	Mar	Apr	May	Jun



Environment & Climate Change

Climate Action Initiatives

Green Spaces

Provision of walking and cycling routes in parks/open spaces (Linear Metres)

161,592

996

25

Trees pruned

Trees planted

960

Grass cut - hectares

Environmental Pollution

Pollution Cases that were the subject of a complaint

232

111

Pollution cases closed

New Recreational facilities

New recreational facilities (e.g. playspaces, teenspaces, pitches etc.)

2



129
Climate Action Initiatives

Plastic bottles saved through use of drinking water from fountains

12,634

185

Biodiverse Meadowland maintained

Climate and environmental public awareness sessions

61

46

% Local authority energy savings

May	Jun	Jul	Aug	Sep	Oct	Nov	Dec	Jan	Feb	Mar	Apr	May	Jun



6,267

Number of creditor payments made

62,558,125

€ Value of creditor

payments made

3,116,226

€ Value of social housing rent collection

119% of social housing rent collection

185

€ Spend per capita - infrastructure



437,452

€ Value of loans collection

11,607,590

€ Value of rates collection

8,317,186

€ Value of payroll

114

% of loans collection

8

% of rates collection


106

€ spend per capita - services

May	Jun	Jul	Aug	Sep	Oct	Nov	Dec	Jan	Feb	Mar	Apr	May	Jun



Housing, Social and Community Development



7,139

Participants in council led sports and community initiatives

13

Number of community grants paid

62,117

Visitors to council leisure centres

Housing Provision

8,543

Total housing needs assessed

69

Allocations - new tenancies

10,049

Number of dwellings in LA ownership

5,235

HAP/RAS tenancies

501

Social and affordable homes under construction

604

Number of homeless households

52

Homeless exits / preventions



19.12

Relet times - weeks

79

Number of LA Houses vacant

Housing Maintenance

Housing Relets

1,216

Maintenance Requests Received

Maintenance Requests Completed

171,320

€ Expenditure on planned Maintenance

0

906

Number of homes completed under the Energy Efficiency Retrofit Programme

Private Rented Dwellings

517

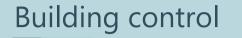
Number of Inspections

May	Jun	Jul	Aug	Sep	Oct	Nov	Dec	Jan	Feb	Mar	Apr	May	Jun

www.sdcc.ie | view dataset



Land Use, Planning & Transportation



18

Building control inspections (number of units inspected)

Planning

261

Planning enforcement cases closed

7

Pre planning meetings held within 8 weeks

63

% planning applications granted

95


190

Private homes approved

Private homes commenced

112

Planning applications received



Village and district enhancement

5,907

€ Village and district enhancement expenditure

Public Lighting

209

LED light upgrades

487

Public lights repaired

114

Traffic lights repaired

Footpaths and Cycle Lanes

6,818

New and upgraded footpaths m2

6,663

New and upgraded cycle lanes - linear mts

May	Jun	Jul	Aug	Sep	Oct	Nov	Dec	Jan	Feb	Mar	Apr	May	Jun