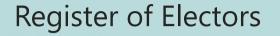




Corporate Performance & Change Management



196,039

People on the electoral register

How people engage with the Council

55,907

Social Media engagement

152,530

Social media followers

140,544

Website page views

Staff

Staff Learning and development courses

14

1


Procurement and IT Expenditure

Procurement number of contracts over €25,000 awarded

1 '

863,946

€ Total IT expenditure



Citizens Actively Engaged in Consultations

Number of Citizens who actively engaged in Council consultations (incl. consultation portal, citizen surveys and PB votes)

Queries received

Number of Freedom of Information/Data Access Requests responded to

20

461

Councillor reps closed within deadline

1,807

Customer queries closed within deadline

14,732

Telephone calls answered

Dec	Jan	Feb	Mar	Apr	May	Jun	Jul	Aug	Sep	Oct	Nov	Dec	Jan



Economic, Enterprise & Tourism Development



5,328

Jobs sustained in Grangecastle

0

LEO - jobs supported

71

LEO mentoring participants

Tourism & Culture

0

Number of festival and tourism events supported

4,262

Visitors to Round Tower center

33,893

Visitors to art centres



83,042

Library visitors in person

62,090

Active library members

16,953

€ value of arts grants paid

Libraries & Arts

97,486

Items issued to library borrowers

21,443

€ Spend on new library stock

3

Number of art grants paid

Business Support Initiatives & Expenditure

€ 0

Business support initiative expenditure

7

Trading online applications approved

Dec	Jan	Feb	Mar	Apr	May	Jun	Jul	Aug	Sep	Oct	Nov	Dec	Jan



Environment & Climate Change

Green Spaces

Provision of walking and cycling routes in parks/open spaces (Linear Metres)

158,886

790

1,249

Trees pruned

Trees planted

0

Grass cut - hectares

Environmental Pollution

Pollution Cases that were the subject of a complaint

112

156

Pollution cases closed

New Recreational facilities

New recreational facilities (e.g. playspaces, teenspaces, pitches etc.)

0



154

Climate Action Initiatives

Plastic bottles saved through use of drinking water from fountains

1,910

Climate Action Initiatives

165

Biodiverse Meadowland maintained

Climate and environmental public awareness sessions

8

46

% Local authority energy savings

Dec	Jan	Feb	Mar	Apr	May	Jun	Jul	Aug	Sep	Oct	Nov	Dec	Jan



5,644

Number of creditor payments made

€ Value of creditor payments made

24,739,663

2,816,185

€ Value of social housing rent collection

93

% of social housing rent collection

56

€ Spend per capita - infrastructure



388,367

€ Value of loans collection

891,140

€ Value of rates collection

6,587,094

€ Value of payroll

102

% of loans collection

1

% of rates collection

78

€ spend per capita - services

Dec	Jan	Feb	Mar	Apr	May	Jun	Jul	Aug	Sep	Oct	Nov	Dec	Jan



Housing, Social and Community Development

Community support

13,744

Participants in council led sports and community initiatives

57

Number of community grants paid

56,977

Visitors to council leisure centres

Housing Provision

7,998

Total housing needs assessed

78

Allocations - new tenancies

9,839

Number of dwellings in LA ownership

5,173

HAP/RAS tenancies

534

Social and affordable homes under construction

601

Number of homeless households

53

Homeless exits / preventions



29.12

Relet times - weeks

88

Number of LA Houses vacant

Housing Maintenance

Housing Relets

2,067

Maintenance Requests Received

Maintenance Requests Completed

8,989

€ Expenditure on planned Maintenance

0

1,067

Number of homes completed under the Energy Efficiency Retrofit Programme

Private Rented Dwellings

290

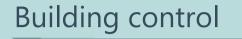
Number of Inspections

Dec	Jan	Feb	Mar	Apr	May	Jun	Jul	Aug	Sep	Oct	Nov	Dec	Jan

www.sdcc.ie | view dataset



Land Use, Planning & Transportation



41

Building control inspections (number of units inspected)

Planning

26

Planning enforcement cases closed

10

Pre planning meetings held within 8 weeks

63

% planning applications granted

74

60

Private homes approved

Private homes commenced

48

Planning applications received



Village and district enhancement

30,126

€ Village and district enhancement expenditure

Public Lighting

51

LED light upgrades

436

Public lights repaired

131

Traffic lights repaired

Footpaths and Cycle Lanes

1,754

New and upgraded footpaths m2

0

New and upgraded cycle lanes - linear mts

De	ec	Jan	Feb	Mar	Apr	May	Jun	Jul	Aug	Sep	Oct	Nov	Dec	Jan