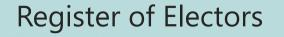




### Corporate Performance & Change Management



194,884

People on the electoral register

### How people engage with the Council

56,577

Social Media engagement

152,128

Social media followers

123,097

Website page views

#### Staff

Staff Learning and development courses

14

Procurement and IT Expenditure

Procurement number of contracts over €25,000 awarded

10

990,416

€ Total IT expenditure

Citizens Actively Engaged in Consultations

Number of Citizens who actively engaged in Council consultations (incl. consultation portal, citizen surveys and PB votes)

47

Queries received

Number of Freedom of Information/Data Access Requests responded to

23

175

Councillor reps closed within deadline

1,017

Customer queries closed within deadline

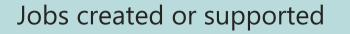
11,533

Telephone calls answered

Nov	Dec	Jan	Feb	Mar	Apr	May	Jun	Jul	Aug	Sep	Oct	Nov	Dec



## Economic, Enterprise & Tourism Development



5,328

Jobs sustained in Grangecastle

13

LEO - jobs supported

18

LEO mentoring participants

#### Tourism & Culture

0

Number of festival and tourism events supported

8,592

Visitors to Round Tower center

36,844

Visitors to art centres



49,430

Library visitors in person

62,808

Active library members

882,591

€ value of arts grants paid

Libraries & Arts

60,150

Items issued to library borrowers

62,266

€ Spend on new library stock

24

Number of art grants paid

Business Support Initiatives & Expenditure

€ 0

Business support initiative expenditure

2

Trading online applications approved

Nov	Dec	Jan	Feb	Mar	Apr	May	Jun	Jul	Aug	Sep	Oct	Nov	Dec



# Environment & Climate Change

#### **Green Spaces**

Provision of walking and cycling routes in parks/open spaces (Linear Metres)

158,868

481

Trees pruned

Trees planted

464

0

Grass cut - hectares

#### **Environmental Pollution**

Pollution Cases that were the subject of a complaint

190

1,230

Pollution cases closed

#### New Recreational facilities

New recreational facilities (e.g. playspaces, teenspaces, pitches etc.)

0



154

Climate Action Initiatives

Climate Action Initiatives

Plastic bottles saved through use of drinking water from fountains

1,572

165

Biodiverse Meadowland maintained

Climate and environmental public awareness sessions

4

41

% Local authority energy savings

Nov	Dec	Jan	Feb	Mar	Apr	May	Jun	Jul	Aug	Sep	Oct	Nov	Dec



5,766

Number of creditor payments made

€ Value of creditor payments made

2,761,066


€ Value of social housing rent collection

100

% of social housing rent collection

112

€ Spend per capita - infrastructure



411,123

€ Value of loans collection

5,697,528

€ Value of rates collection

6,635,351

€ Value of payroll

108

% of loans collection

4

% of rates collection

84

€ spend per capita - services

Nov	Dec	Jan	Feb	Mar	Apr	May	Jun	Jul	Aug	Sep	Oct	Nov	Dec	



# Housing, Social and Community Development



9,052

Participants in council led sports and community initiatives

92

Number of community grants paid

58,587

Visitors to council leisure centres

#### **Housing Provision**

7,950

Total housing needs assessed

65

Allocations - new tenancies

9,835

Number of dwellings in LA ownership

5,178

HAP/RAS tenancies

534

Social and affordable homes under construction

698

Number of homeless households

66

Homeless exits / preventions



21.95

Relet times - weeks

60

Number of LA Houses vacant

Housing Maintenance

**Housing Relets** 

1,214

Maintenance Requests Received

1,241,615

€ Expenditure on planned Maintenance

802

Maintenance Requests Completed

Number of homes completed under the Energy Efficiency Retrofit Programme

Private Rented Dwellings

238

Number of Inspections

Nov	Dec	Jan	Feb	Mar	Apr	May	Jun	Jul	Aug	Sep	Oct	Nov	Dec

www.sdcc.ie | view dataset



### Land Use, Planning & Transportation

Building control

191

Building control inspections (number of units inspected)

Planning

17

Planning enforcement cases closed

4

Pre planning meetings held within 8 weeks

68

% planning applications granted

956

1,093

Private homes approved

Private homes commenced

78

Planning applications received



Village and district enhancement

177,989

€ Village and district enhancement expenditure

Public Lighting

77

LED light upgrades

430

Public lights repaired

70

Traffic lights repaired

Footpaths and Cycle Lanes

3,877

New and upgraded footpaths m2

15,833

New and upgraded cycle lanes - linear mts

Nov	Dec	Jan	Feb	Mar	Apr	May	Jun	Jul	Aug	Sep	Oct	Nov	Dec