



| Oct Nov De | ec Jan | Feb | Mar | Apr | May | Jun | Jul | Aug | Sep |
|------------|--------|-----|-----|-----|-----|-----|-----|-----|-----|
|            |        |     |     |     |     |     |     |     |     |

www.sdcc.ie view dataset





# 194,367

People on the electoral register

### How people engage with the Council

164,651

Social Media engagement

129,214

Website page views

Staff

Staff Learning and development courses

31

151,422

Social media followers

Procurement and IT Expenditure

Procurement number of contracts over €25,000 awarded

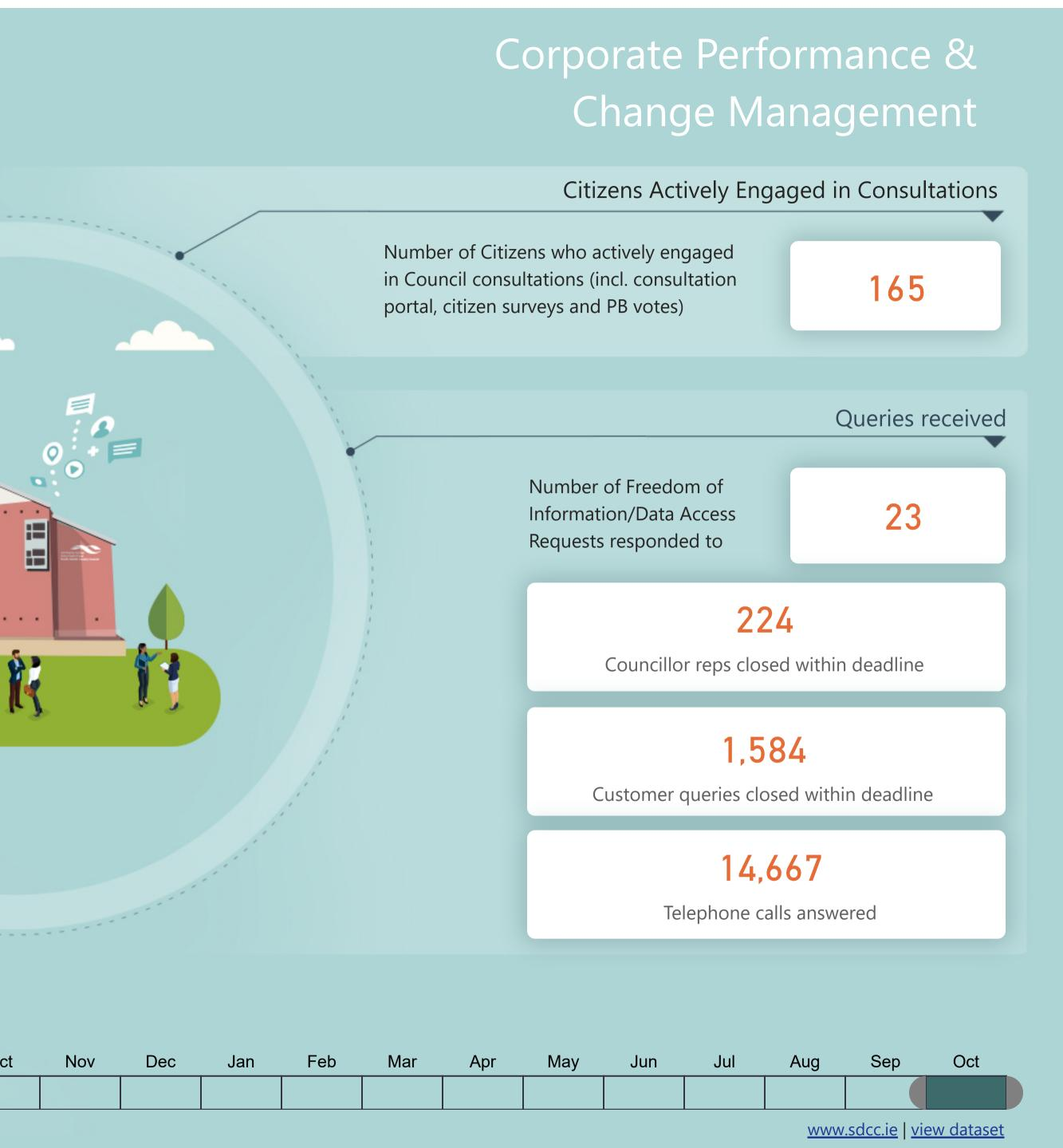
15

356,509

€ Total IT expenditure

Sep

Ħ



| Oct | Nov | Dec | Jan | Feb | Mar | Apr | May | Jun | Jul | Aug | Sep | ( |
|-----|-----|-----|-----|-----|-----|-----|-----|-----|-----|-----|-----|---|
|     |     |     |     |     |     |     |     |     |     |     |     |   |
|     |     |     |     |     |     |     |     |     |     |     |     |   |



### Jobs created or supported

# 5,328

Jobs sustained in Grangecastle

## 0 LEO - jobs supported

70

LEO mentoring participants

### Tourism & Culture

# 2

Sep

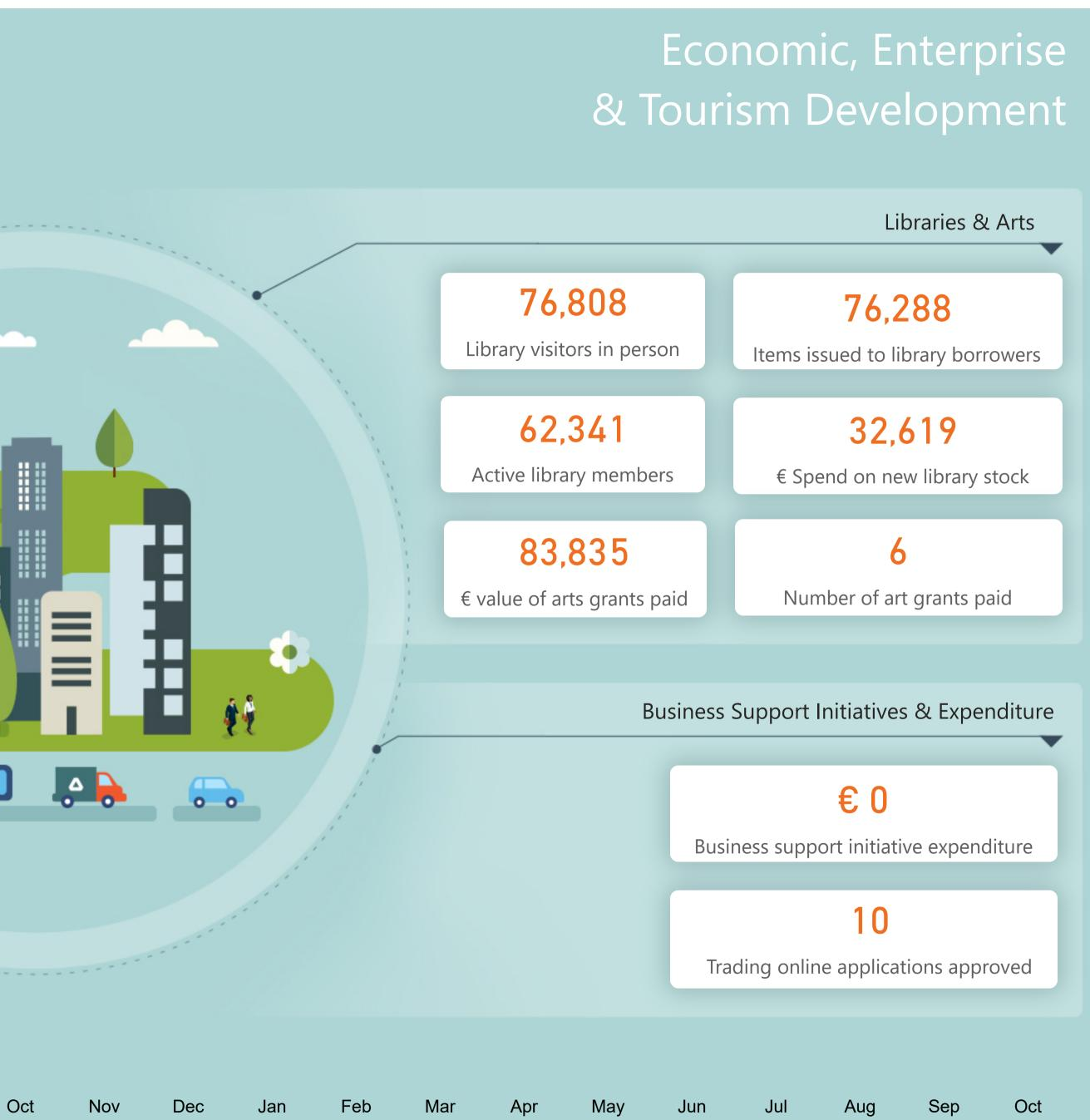
Number of festival and tourism events supported

8,774

Visitors to Round Tower center

34,437


Visitors to art centres



www.sdcc.ie | view dataset



### Green Spaces



New recreational facilities (e.g. playspaces, teenspaces, pitches etc.)

3

Sep


# Environment & Climate Change

| Oct | Nov | Dec | Jan | Feb | Mar | Apr | May | Jun | Jul | Aug | Sep | Oct |
|-----|-----|-----|-----|-----|-----|-----|-----|-----|-----|-----|-----|-----|
|     |     |     |     |     |     |     |     |     |     |     |     |     |

www.sdcc.ie | view dataset







Sep

# Finance

| Oct | Nov | Dec | Jan | Feb | Mar | Apr | May | Jun | Jul | Aug | Sep |  |
|-----|-----|-----|-----|-----|-----|-----|-----|-----|-----|-----|-----|--|
|     |     |     |     |     |     |     |     |     |     |     |     |  |

www.sdcc.ie | view dataset





Oct



### Community support

10,920

Participants in council led sports and community initiatives

14

Number of community grants paid

57,438

Visitors to council leisure centres

Housing Provision

7,838

Total housing needs assessed

9,787

Number of dwellings in LA ownership

5,148 HAP/RAS tenancies

54

Allocations - new tenancies

456

Social and affordable homes under construction

542

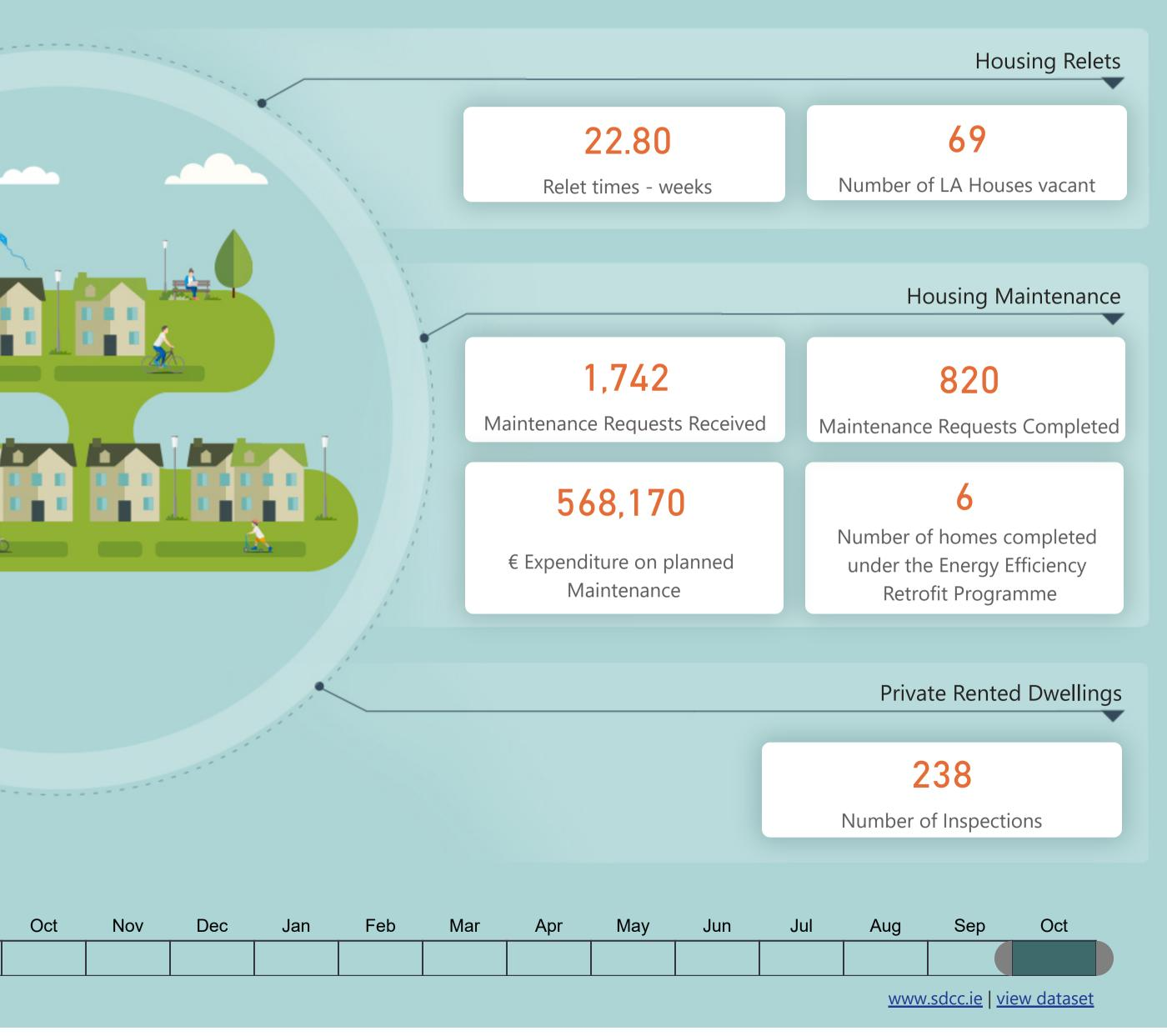
Number of homeless households

47

Homeless exits / preventions

Sep

# Housing, Social and Community Development







### Building control

34

Building control inspections (number of units inspected)

### Planning

# 29

Planning enforcement cases closed

# 9

Pre planning meetings held within 8 weeks

# 65

% planning applications granted

381

Private homes commenced

# 618

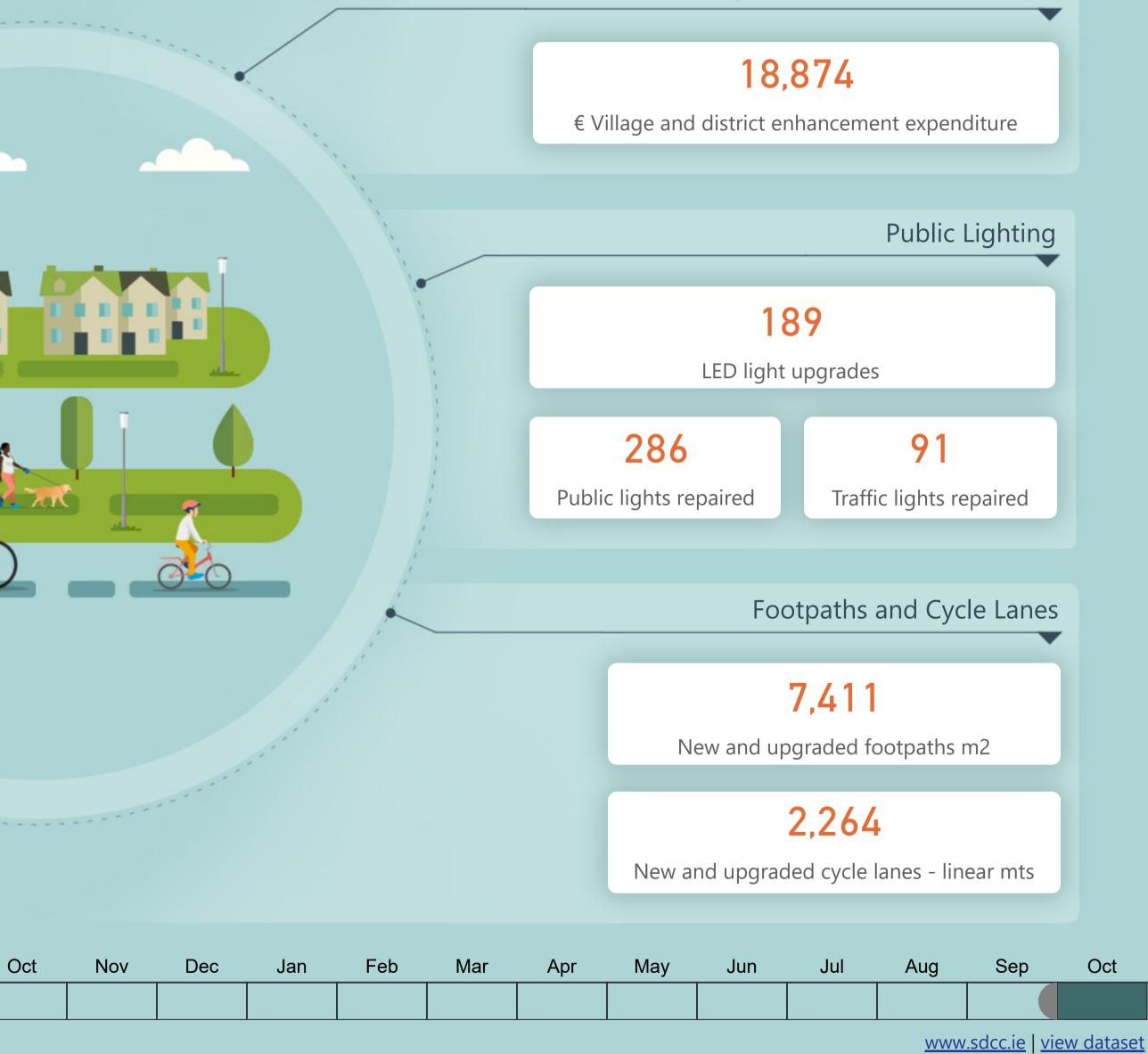
Private homes approved

### 83

Planning applications received

# Land Use, Planning & Transportation

Village and district enhancement



Oct