



Corporate Performance & Change Management

Register of Electors

193,921

People on the electoral register

How people engage with the Council

82,515

Social Media engagement

151,254

Social media followers

122,107

Website page views

Staff

Staff Learning and development courses

18

Procurement and IT Expenditure

Procurement number of contracts over €25,000 awarded

15

411,084

€ Total IT expenditure



Citizens Actively Engaged in Consultations

Number of Citizens who actively engaged in Council consultations (incl. consultation portal, citizen surveys and PB votes)

71

Queries received

28

Number of Freedom of

Information/Data Access Requests responded to

291

Councillor reps closed within deadline

1,629

Customer queries closed within deadline

17,720

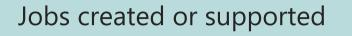
Telephone calls answered

Jul	Aug	Sep	Oct	Nov	Dec	Jan	Feb	Mar	Apr	May	Jun	Jul	Aug

www.sdcc.ie | view dataset



Economic, Enterprise & Tourism Development



5,328

Jobs sustained in Grangecastle

0

LEO - jobs supported

51

LEO mentoring participants

Tourism & Culture

0

Number of festival and tourism events supported

9,983

Visitors to Round Tower center

27,218

Visitors to art centres



73,652

Library visitors in person

59,861

Active library members

€ value of arts grants paid

Libraries & Arts

82,383

Items issued to library borrowers

45,956

€ Spend on new library stock

0

Number of art grants paid

Business Support Initiatives & Expenditure

€ 75,060

Business support initiative expenditure

9

Trading online applications approved

Jul	Aug	Sep	Oct	Nov	Dec	Jan	Feb	Mar	Apr	May	Jun	Jul	Aug



Environment & Climate Change

Green Spaces

Provision of walking and cycling routes in parks/open spaces (Linear Metres)

158,868

164

U

Trees pruned

Trees planted

860

Grass cut - hectares

Environmental Pollution

Pollution Cases that were the subject of a complaint

306

149

Pollution cases closed

New Recreational facilities

New recreational facilities (e.g. playspaces, teenspaces, pitches etc.)

3



Climate Action Initiatives

154

Climate Action Initiatives

Plastic bottles saved through use of drinking water from fountains

14,897

165

Biodiverse Meadowland maintained

Climate and environmental public awareness sessions

2

42

% Local authority energy savings

Jul	Aug	Sep	Oct	Nov	Dec	Jan	Feb	Mar	Apr	May	Jun	Jul	Aug



5,597

Number of creditor payments made

2,831,598

€ Value of social housing rent collection

93

22,963,312


€ Value of creditor

payments made

% of social housing rent collection

63

€ Spend per capita - infrastructure



557,240

€ Value of loans collection

12,795,563

€ Value of rates collection

6,336,339

€ Value of payroll

147

% of loans collection

9

% of rates collection


80

€ spend per capita - services

Jul	Aug	Sep	Oct	Nov	Dec	Jan	Feb	Mar	Apr	May	Jun	Jul	Aug



Housing, Social and Community Development



3,475

Participants in council led sports and community initiatives

11

Number of community grants paid

41,478

Visitors to council leisure centres

Housing Provision

7,687

Total housing needs assessed

47

Allocations - new tenancies

9,782

Number of dwellings in LA ownership

5,146

HAP/RAS tenancies

456

Social and affordable homes under construction

547

Number of homeless households

41

Homeless exits / preventions



25.11

Relet times - weeks

82

Number of LA Houses vacant

Housing Maintenance

Housing Relets

1,107

Maintenance Requests Received

47,993

€ Expenditure on planned Maintenance

552

Maintenance Requests Completed

Number of homes completed under the Energy Efficiency Retrofit Programme

Private Rented Dwellings

45

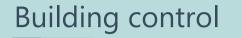
Number of Inspections

Jul	Aug	Sep	Oct	Nov	Dec	Jan	Feb	Mar	Apr	May	Jun	Jul	Aug

www.sdcc.ie | view dataset



Land Use, Planning & Transportation



24

Building control inspections (number of units inspected)

Planning

33

Planning enforcement cases closed

5

Pre planning meetings held within 8 weeks

69

% planning applications granted

3

360

Private homes approved

Private homes commenced

80

Planning applications received



Village and district enhancement

400,834

€ Village and district enhancement expenditure

Public Lighting

124

LED light upgrades

453

Public lights repaired

99

Traffic lights repaired

Footpaths and Cycle Lanes

4,034

New and upgraded footpaths m2

0

New and upgraded cycle lanes - linear mts

Jul	Aug	Sep	Oct	Nov	Dec	Jan	Feb	Mar	Apr	May	Jun	Jul	Aug