



# Corporate Performance & Change Management

### Register of Electors

193786

People on the electoral register

### How people engage with the Council

71,855

Social Media engagement

150726

Social media followers

163,690

Website page views

### Staff

Staff Learning and development courses

37

### Procurement and IT Expenditure

Procurement number of contracts over €25,000 awarded

9

437,276

€ Total IT expenditure



Citizens Actively Engaged in Consultations

Number of Citizens who actively engaged in Council consultations (incl. consultation portal, citizen surveys and PB votes)

388

Number of Freedom of Information/Data Access Requests responded to

28

Queries received

437

Councillor reps closed within deadline

3,505

Customer queries closed within deadline

16,811

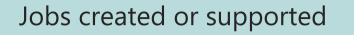
Telephone calls answered



Jan	Feb	Mar	Apr	May	Jun	Jul	Aug	Sep	Oct	Nov	Dec	Jan	Feb	Mar	Apr	May



# Economic, Enterprise & Tourism Development



5328

Jobs sustained in Grangecastle

4

LEO - jobs supported

48

LEO mentoring participants

#### Tourism & Culture

2

Number of festival and tourism events supported

11,127

Visitors to Round Tower center

34,776

Visitors to art centres



89,041

Library visitors in person

59,732

Active library members

92,665

€ value of arts grants paid

Libraries & Arts

77,354

Items issued to library borrowers

67,172

€ Spend on new library stock

40

Number of art grants paid

Business Support Initiatives & Expenditure

€ 0

Business support initiative expenditure

9

Trading online applications approved



Jan	Feb	Mar	Apr	May	Jun	Jul	Aug	Sep	Oct	Nov	Dec	Jan	Feb	Mar	Apr	May	

# Environment & Climate Change

#### Green Spaces

Provision of walking and cycling routes in parks/open spaces (Linear Metres)

158868

153

U

Trees pruned

Trees planted

864

Grass cut - hectares

#### **Environmental Pollution**

Pollution Cases that were the subject of a complaint

418

252

Pollution cases closed

#### New Recreational facilities

New recreational facilities (e.g. playspaces, teenspaces, pitches etc.)

2



Climate Action Initiatives

154

Climate Action Initiatives

Plastic bottles saved through use of drinking water from fountains

4,722

165

Biodiverse Meadowland maintained

Climate and environmental public awareness sessions

6

40

% Local authority energy savings



Jan	Feb	Mar	Apr	May	Jun	Jul	Aug	Sep	Oct	Nov	Dec	Jan	Feb	Mar	Apr	May



5,249

Number of creditor payments made

2,865,732

€ Value of social housing rent collection

97

22,322,603


€ Value of creditor

payments made

% of social housing rent collection

64

€ Spend per capita - infrastructure



572,200

€ Value of loans collection

12,768,119

€ Value of rates collection

7,304,991

€ Value of payroll

151

% of loans collection

9

% of rates collection

87

€ spend per capita - services



Jan	Feb	Mar	Apr	May	Jun	Jul	Aug	Sep	Oct	Nov	Dec	Jan	Feb	Mar	Apr	May



# Housing, Social and Community Development

Community support

13,204

Participants in council led sports and community initiatives

20

Number of community grants paid

59,434

Visitors to council leisure centres

**Housing Provision** 

7408

Total housing needs assessed

33

Allocations - new tenancies

9751

Number of dwellings in LA ownership

5118

HAP/RAS tenancies

290

Social and affordable homes under construction

520

Number of homeless households

49

Homeless exits / preventions



25.00

Relet times - weeks

111

Number of LA Houses vacant

Housing Maintenance

**Housing Relets** 

1,146

Maintenance Requests Received

€ Expenditure on planned Maintenance

429,803

797

Maintenance Requests Completed

51

Number of homes completed under the Energy Efficiency Retrofit Programme

Private Rented Dwellings

131

Number of Inspections



Jan	Feb	Mar	Apr	May	Jun	Jul	Aug	Sep	Oct	Nov	Dec	Jan	Feb	Mar	Apr	May



# Land Use, Planning & Transportation

## Building control

56

Building control inspections (number of units inspected)

#### Planning

16

Planning enforcement cases closed

8

Pre planning meetings held within 8 weeks

**75** 

% planning applications granted

868


334

Private homes approved

Private homes commenced

90

Planning applications received



Village and district enhancement

115,173

€ Village and district enhancement expenditure

Public Lighting

408

LED light upgrades

348

Public lights repaired

79

Traffic lights repaired

Footpaths and Cycle Lanes

7,967

New and upgraded footpaths m2

0

New and upgraded cycle lanes - linear mts



Jan	Feb	Mar	Apr	May	Jun	Jul	Aug	Sep	Oct	Nov	Dec	Jan	Feb	Mar	Apr	May