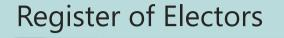




Corporate Performance & Change Management



194077

People on the electoral register

How people engage with the Council

56,408

Social Media engagement

147555

Social media followers

124,499

Website page views

Staff

Staff Learning and development courses

25

Procurement and IT Expenditure

Procurement number of contracts over €25,000 awarded

10

637,926

€ Total IT expenditure



Citizens Actively Engaged in Consultations

Number of Citizens who actively engaged in Council consultations (incl. consultation portal, citizen surveys and PB votes)

909

Number of Freedom of Information/Data Access Requests responded to

24

Queries received

392

Councillor reps closed within deadline

3,675

Customer queries closed within deadline

19,408

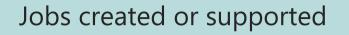
Telephone calls answered



Jan	Feb	Mar	Apr	May	Jun	Jul	Aug	Sep



Economic, Enterprise & Tourism Development



5328

Jobs sustained in Grangecastle

13

LEO - jobs supported

46

LEO mentoring participants

Tourism & Culture

1

Number of festival and tourism events supported

10,505

Visitors to Round Tower center

33,457

Visitors to art centres



63,716

Library visitors in person

44,936

Active library members

118,815

€ value of arts grants paid

Libraries & Arts

75,335

Items issued to library borrowers

43,426

€ Spend on new library stock

30

Number of art grants paid

Business Support Initiatives & Expenditure

€ 40,000

Business support initiative expenditure

12

Trading online applications approved



Jan	Feb	Mar	Apr	May	Jun	Jul	Aug	Sep



Environment & Climate Change

Green Spaces

Provision of walking and cycling routes in parks/open spaces (Linear Metres)

156065

272

Trees pruned

Trees planted

1,002

Grass cut - hectares

Environmental Pollution

Pollution Cases that were the subject of a complaint

246

178

Pollution cases closed

New Recreational facilities

New recreational facilities (e.g. playspaces, teenspaces, pitches etc.)

2



Climate Action Initiatives

126

Climate Action Initiatives

Plastic bottles saved through use of drinking water from fountains

5,236

151

Biodiverse Meadowland maintained

Climate and environmental public awareness sessions

44

40

% Local authority energy savings



Jan	Feb	Mar	Apr	May	Jun	Jul	Aug	Sep



5,827

Number of creditor payments made

2,318,533

€ Value of social housing rent collection

110

28,770,878


€ Value of creditor

payments made

% of social housing rent collection

56

€ Spend per capita - infrastructure



392,640

€ Value of loans collection

6,600,620

€ Value of rates collection

8,900,265

€ Value of payroll

107

% of loans collection

5

% of rates collection

93

€ spend per capita - services



Jan	Feb	Mar	Apr	May	Jun	Jul	Aug	Sep



Housing, Social and Community Development

Community support

12,998

Participants in council led sports and community initiatives

9

Number of community grants paid

48,163

Visitors to council leisure centres

Housing Provision

9246

Total housing needs assessed

26

Allocations - new tenancies

9720

Number of dwellings in LA ownership

5076

HAP/RAS tenancies

282


Social and affordable homes under construction

513

Number of homeless households

25

Homeless exits / preventions



29.00

Relet times - weeks

121

Number of LA Houses vacant

Housing Maintenance

Housing Relets

1,527

Maintenance Requests Received

394,673

€ Expenditure on planned Maintenance

389

Maintenance Requests Completed

33

Number of homes completed under the Energy Efficiency Retrofit Programme

Private Rented Dwellings

143

Number of Inspections



Jan	Feb	Mar	Apr	May	Jun	Jul	Aug	Sep



Land Use, Planning & Transportation

Building control

49

Building control inspections (number of units inspected)

Planning

15

Planning enforcement cases closed

6

Pre planning meetings held within 8 weeks

71

% planning applications granted

380

176

Private homes approved

Private homes commenced

70

Planning applications received



Village and district enhancement

0

€ Village and district enhancement expenditure

Public Lighting

91

LED light upgrades

368

Public lights repaired

67

Traffic lights repaired

Footpaths and Cycle Lanes

6,989

New and upgraded footpaths m2

6,030

New and upgraded cycle lanes - linear mts



_	Jan	Feb	Mar	Apr	May	Jun	Jul	Aug	Sep